

P39

Liners, Lock Screws, Spindle Guards

Liners, Lock Screws & Fluid Swivel Guides

HEADLESS LINERS



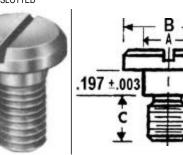
| 1 | Ŧ | \sum |
|----|------|---------------|
| | | \rightarrow |
| 1 | | \mathcal{A} |
| | A | |
| - | - iū | - |
| 1- | O.D | |
| - | B:0 | 003 |
| Œ | = | = |
| | | |
| | | |
| | 1 | 1 1 |
| | | 1 |
| | | |

| | LINER Part No. | A I.D. | B O.D. | C LENGTH |
|----|-------------------|-----------|-----------|-------------|
| | 19936 | 3/8 | 5/8 | 1" |
| | 19937 | 7/16 | 3/4 | 1" |
| | 19938 | 1/2 | 3/4 | 1" |
| - | 19939 | 9/16 | 7/8 | 1" |
| 1 | 19940 | 5/8 | 7/8 | 1" |
| | 19941 | 3/4 | 1" | 1" |
| С | 19942 | 3/4 | 1" | 1-3/8 |
| EN | 19943 | 13/16 | 1-3/8 | 1-3/8 |
| | 19944 | 7/8 | 1-3/8 | 1-3/8 |
| L | 19945 | 1 | 1-3/8 | 1-3/8 |
| | 19946 | 1-1/8 | 1-3/4 | 1-3/4 |

| LINER PART NO. | A I.D. | B O.D. | C LENGTH |
|-------------------|-----------|-----------|-------------|
| 19947 | 5/8 | 7/8 | 1-3/4 |
| 19949 | 3/4 | 1" | 1-3/4 |
| 19950 | 7/8 | 1-3/8 | 1-3/4 |
| 19951 | 1 | 1-3/8 | 1-3/4 |
| 19952 | 1-1/4 | 1-3/4 | 1-3/4 |
| 19953 | 1-1/4 | 1-3/4 | 2-1/2 |
| 19954 | 13/8 | 1-3/4 | 2-1/2 |
| 19955 | 1-1/2 | 2-1/4 | 2-1/2 |
| 19956 | 1-3/4 | 2-1/4 | 2-1/2 |
| 19957 | 2 | 2-1/2 | 2-1/2 |
| 19958 | 2-1/4 | 2-3/4 | 2-1/2 |

LOCK SCREWS

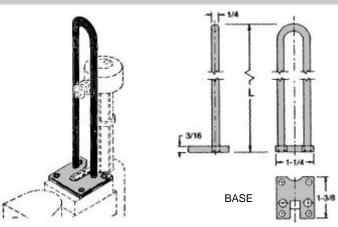
SLOTTED



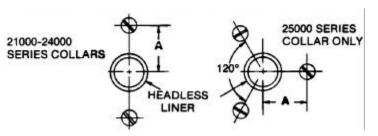
HEAT TREATED — BLACK OXIDE FINISH

| LOCK SCREW PART NO. | Α | В | С | THREAD |
|------------------------|------|-----|------|-----------|
| 16530 | 7/16 | 3/4 | 5/8 | 3/8 - 16 |
| 16531 | 3/8 | 5/8 | 5/16 | 5/16 - 18 |
| 16532 | 3/8 | 5/8 | 7/16 | 5/16 - 18 |

SPINDLE GUARD FOR FLUID SWIVEL GUIDES



LOCK SCREW INSTALLATION DATA



| Use UNITED Locating Jigs | ADAPTER TIP SERIES | A | LOCK SCREW PART NO. | NO. OF SCREWS REQUIRED |
|-----------------------------|-----------------------|-------|------------------------|---------------------------|
| on Page P39. | 21000 | .625 | 16531 | 2 |
| | 22000 | .922 | 16532 | 2 |
| | 23000 | 1.047 | 16532 | 2 |
| | 24000 | 1.172 | 16532 | 2 |
| | 25000 | 1.562 | 16530 | 3 |

PROTECTION FOR

- SPINDLES
- COOLANT LINES
- AIR FLUID CHUCKS

FITS QUACKENBUSH, ROCKWELL AND COOPER RIGHT ANGLE MOTORS.

| PART NO. | l height |
|------------|----------|
| UDB-170906 | 6 |
| UDB-170995 | 8-7/8 |
| UDB-170996 | 4-1/4 |

P40

We Believe Quality Means the Same to You As It Does to UNITED. 6-27-00

Adapters for Small Holes

for Fiberglass and Plastic Tooling requiring use of automatic feed drill motors

UNITED INCLUSIVE FEATURE — FITS ALL

UNITED's Adapter Tips fit all standard automatic feed drill motors, including Gardner-Denver, Keller, Aro, Buckeye, Quackenbush, Zephyr, etc. A close tolerance is maintained when drilling rivet holes in titanium, stainless steel, nickel and other hard metals.

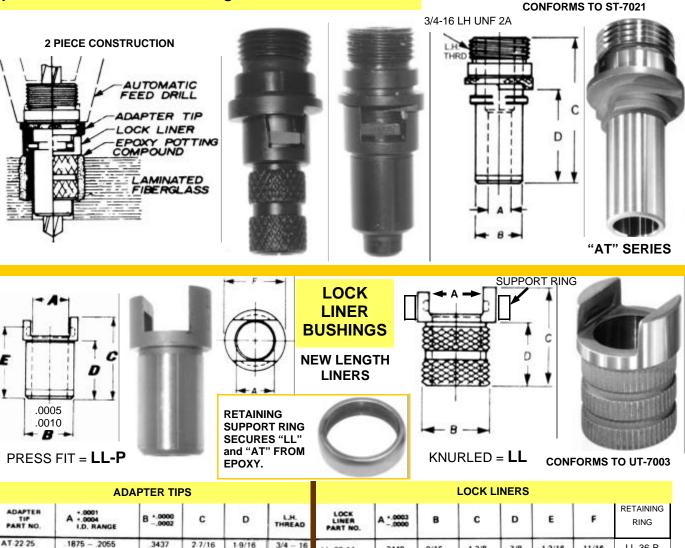
NOTE: UNITED Adapter Tips (AT) and Lock Liner (LL) Bushings listed are not interchangeable with UNITED's Nurlock drill bushing tips and liners. "AT" Adapter Tips will only fit the "LL" Lock Liners shown on this page.

ANOTHER UNITED EXCLUSIVE UNITED's Adapter Tips now feature two piece construction and longer lengths. The shank is hardened for wear

protection and the collar for toughness.

UNITED ADAPTER TIPS

Adapter Tips AT -LL



| PART NO. | I.D. RANGE | | | | INREAD | PART NO. | -,0000 | | | | | | |
|--|------------|-------|-------------------------------|-----------------------------------|----------|------------------------|----------------|----------------|----------------|------------|------------------|----------------|-----------------------|
| AT-22-25 AT-22-34 AT-22-42 AT-22-50 | .18752055 | .3437 | 2.7/16 3'' 3-1/2 4'' | 1-9/16 2-1/8 2-5/8 3-1/8 | 3/4 - 16 | LL-36-14 LL-36-14-P | .3440 .3440 | 9/16 .5625 | 1-3/8 1-3/8 | 7/8 7/8 | 1-3/16 1-3/16 | 11/16 11/16 | LL-36-R UT-7003A-1 |
| AT 28-25 AT 28-34 AT 28-42 AT 28-50 | .19102812 | .4375 | 2.7/16 3" 3.1/2 4" | 1-9/16 2-1/8 2-5/8 3-1/8 | 3/4 - 16 | LL-44-14 LL-44-14-P | .4377 .4377 | 11/16 .6875 | 1-3/8 1-3/8 | 7/8 7/8 | 1-3/16 1-3/16 | 13/16 13/16 | LL-44-R UT-7003A-2 |
| AT 36 25 AT 36 34 AT 36 42 AT 36 50 | .28124130 | .5625 | 2 7/16 3" 3 1/2 4" | 1.9/16 2.1/8 2.5/8 3.1/8 | 3/4 - 16 | LL-52-14 LL-52-14-P | .5627 .5627 | 13/16 .8125 | 1-3/8 1-3/8 | 7/8 7/8 | 1-3/16 1-3/16 | 15/16 15/16 | LL-52-R UT-7003A-3 |
| AT 48 25 AT 48 34 AT 48 42 AT 48 50 | .28126250 | .7500 | 2.7/16 3" 3-1/2 4" | 1-9/16 2-1/8 2-5/8 3-1/8 | 1" = 14 | LL-64-14 LL-64-14-P | .7503 .7503 | 1" 1.0000 | 1-3/8 1-3/8 | 7/8 7/8 | 1-3/16 1-3/16 | 1-1/8 1-1/8 | LL-64-R UT-7003A-4 |

7-7-97

Helical Nurlock Liner Fixtures

Helical Nurlock Liner Ideal For Drill Bar Fixtures

Solid, Adjustable or Swivel Types

UCC-268002-192 and -193 SERIES SOLID ADJUSTABLE DRILL BARS


Durable, precision-designed to hold Positive Feed Drill Motors with Nurlock Adapter Tips, Collars and Shanks (See page P10). Attractive hard anodized blue finish and alloy steel heat treated. Nurlock Liners are black oxide finished. Clearly visible stamped Part No. and Series.



<u>21</u>000 and <u>22</u>000 Series are 1.4" High x 1.6" Wide x 11" Long with 1/4" Chip Relief depth. <u>23</u>000 and <u>24</u>000 Series are 1.4" High x 2.1" Wide x 11" Long with 1/4" Chip Relief depth. Special 25000 Series available on request.

UCC-268002-195 and -196 DRILL BAR SERIES

Universal Adjustable Drill Bars to work for Positive Feed Drill Motors with Nurlock Adapter Tips, Collars and Shanks (See page P10). Designed with Twin Revolving Bushings for Fasteners, Clamping or Support Guides. Guide Holes are 1/8, 5/32, 3/16 and 1/4 with Counter-bore Relief. Attractive hard anodized blue finish and alloy steel heat treated. Nurlock Liners are black oxide finished. Clearly visible stamped Part No. and Series.



21000 and 22000 Series are 1.4" High x 2-3/8" Wide x 11" Long with 1/4" Chip Relief depth. 23000 and 24000 Series are 1.4" High x 3" Wide x 11" Long with 1/4" Chip Relief depth. Special 25000 Series available on request.

FITS COLLAR & SHANK PART NO. -LOCK SHANK OD & LINER ID UCC-268002-192-211 A211XXX 3/8 UCC-268002-192-212 A212XXX 7/16 UCC-268002-192-213 A213XXX 1/2 UCC-268002-192-221 A221XXX 7/16 UCC-268002-192-222 1/2 A222XXX UCC-268002-192-223 A223XXX 9/16 UCC-268002-192-224 5/8 A224XXX UCC-268002-192-225 A225XXX 3/4 UCC-268002-193-231 A231XXX 3/4 UCC-268002-193-232 A232XXX 13/16 UCC-268002-193-233 A233XXX 7/8 UCC-268002-193-234 A234XXX 1 UCC-268002-193-235 A235XXX 1-1/8 UCC-268002-193-241 5/8 A241XXX UCC-268002-193-243 A243XXX 3/4 UCC-268002-193-242 13/16 A242XXX

UCC-268002-192 / -193 DRILL BARS

UCC-268002-193-244 A244XXX 7/8 UCC-268002-193-245 1 A245XXX UCC-268002-193-246 A246XXX 1-1/8 UCC-268002-193-247 A247XXX 1-1/4 1-3/8 UCC-268002-193-249 A249XXX UCC-268002-193-248 A248XXX 1-1/2

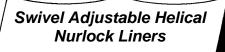
| UCC-268002-195 / -196 DRILL BARS | | | | | | |
|----------------------------------|------------------------|------------------------|--|--|--|--|
| PART NOLOCK | FITS COLLAR & SHANK | SHANK OD & LINER ID | | | | |
| UCC-268002-195-211 | A211XXX | 3/8 | | | | |
| UCC-268002-195-212 | A212XXX | 7/16 | | | | |
| UCC-268002-195-213 | A213XXX | 1/2 | | | | |
| UCC-268002-195-221 | A221XXX | 7/16 | | | | |
| UCC-268002-195-222 | A222XXX | 1/2 | | | | |
| UCC-268002-195-223 | A223XXX | 9/16 | | | | |
| UCC-268002-195-224 | A224XXX | 5/8 | | | | |
| UCC-268002-195-225 | A225XXX | 3/4 | | | | |
| UCC-268002-196-231 | A231XXX | 3/4 | | | | |
| UCC-268002-196-232 | A232XXX | 13/16 | | | | |
| UCC-268002-196-233 | A233XXX | 7/8 | | | | |
| UCC-268002-196-234 | A234XXX | 1 | | | | |
| UCC-268002-196-235 | A235XXX | 1-1/8 | | | | |
| UCC-268002-196-241 | A241XXX | 5/8 | | | | |
| UCC-268002-196-243 | A243XXX | 3/4 | | | | |
| UCC-268002-196-242 | A242XXX | 13/16 | | | | |
| UCC-268002-196-244 | A244XXX | 7/8 | | | | |
| UCC-268002-196-245 | A245XXX | 1 | | | | |
| UCC-268002-196-246 | A246XXX | 1-1/8 | | | | |
| UCC-268002-196-247 | A247XXX | 1-1/4 | | | | |
| UCC-268002-196-249 | A249XXX | 1-3/8 | | | | |
| UCC-268002-196-248 | A248XXX | 1-1/2 | | | | |

P42

We Believe Quality Means the Same to You As It Does to UNITED.

Swivel-Adjustable-Universal

Fixtures with Helical Nurlock Liners



UCC-268002-201 / -202 DRILL BARS

| PART NOLOCK | FITS COLLAR & SHANK | SHANK OD & LINER ID |
|--------------------|------------------------|------------------------|
| UCC-268002-201-211 | A211XXX | 3/8 |
| UCC-268002-201-212 | A212XXX | 7/16 |
| UCC-268002-201-213 | A213XXX | 1/2 |
| UCC-268002-201-221 | A221XXX | 7/16 |
| UCC-268002-201-222 | A222XXX | 1/2 |
| UCC-268002-201-223 | A223XXX | 9/16 |
| UCC-268002-201-224 | A224XXX | 5/8 |
| UCC-268002-201-225 | A225XXX | 3/4 |
| UCC-268002-202-231 | A231XXX | 3/4 |
| UCC-268002-202-232 | A232XXX | 13/16 |
| UCC-268002-202-233 | A233XXX | 7/8 |
| UCC-268002-202-234 | A234XXX | 1 |
| UCC-268002-202-235 | A235XXX | 1-1/8 |
| UCC-268002-202-241 | A241XXX | 5/8 |
| UCC-268002-202-243 | A243XXX | 3/4 |
| UCC-268002-202-242 | A242XXX | 13/16 |
| UCC-268002-202-244 | A244XXX | 7/8 |
| UCC-268002-202-245 | A245XXX | 1 |
| UCC-268002-202-246 | A246XXX | 1-1/8 |
| UCC-268002-202-247 | A247XXX | 1-1/4 |
| UCC-268002-202-249 | A249XXX | 1-3/8 |
| UCC-268002-202-248 | A248XXX | 1-1/2 |

Universal Adjustable Swivel Fixture Features

High strengthSwivels in all directionsAdjustments can be made for alignment locationclamping3/8" chip clearance below Helical Nurlock LinerUse on irregular surfaces,corners and difficult locationsControl perpendicularityAll alloy heat treated steel fixture

Simply locate with pin or Nurlock shank Align Lock up swivel Clamp to work piece Insert appropriate Nurlock Adapter tip, collars and shanks Drill Ream Counterbore Countersink.

UCC-268002-201 Series



10" to 12" Long x 4" Wide x 1-34" High

Available in A21000 - A22000 - A23000 - A24000 Collars and Shank Series Nurlock Adapter Tips. Fixtures are manufactured to close tolerances with strong heat treated black oxide finish and clear identification on each drill bar. Will hold Positive Feed Motors. *UNITED* Kits are available with fixtures and swivels for each size Nurlock Collar and Adapter Tip. 25000 Series are available on special request.

UCC-268002-198 / -199 DRILL BARS

| PART NOLOCK | FITS COLLAR & SHANK | SHANK OD & LINER ID |
|--------------------|------------------------|------------------------|
| UCC-268002-198-211 | A211XXX | 3/8 |
| UCC-268002-198-212 | A212XXX | 7/16 |
| UCC-268002-198-213 | A213XXX | 1/2 |
| UCC-268002-198-221 | A221XXX | 7/16 |
| UCC-268002-198-222 | A222XXX | 1/2 |
| UCC-268002-198-223 | A223XXX | 9/16 |
| UCC-268002-198-224 | A224XXX | 5/8 |
| UCC-268002-198-225 | A225XXX | 3/4 |
| UCC-268002-199-231 | A231XXX | 3/4 |
| UCC-268002-199-232 | A232XXX | 13/16 |
| UCC-268002-199-233 | A233XXX | 7/8 |
| UCC-268002-199-234 | A234XXX | 1 |
| UCC-268002-199-235 | A235XXX | 1-1/8 |
| UCC-268002-199-241 | A241XXX | 5/8 |
| UCC-268002-199-243 | A243XXX | 3/4 |
| UCC-268002-199-242 | A242XXX | 13/16 |
| UCC-268002-199-244 | A244XXX | 7/8 |
| UCC-268002-199-245 | A245XXX | 1 |
| UCC-268002-199-246 | A246XXX | 1-1/8 |
| UCC-268002-199-247 | A247XXX | 1-1/4 |
| UCC-268002-199-249 | A249XXX | 1-3/8 |
| UCC-268002-199-248 | A248XXX | 1-1/2 |

Universal Adjustable Swivel Fixture Features

Swivels in all directions Location, Alignment, Clamping and Angular Adjustments Excellent for contoured or irregular surfaces Adjustable for alignment or clamping from both ends 3/8" chip clearance below Helical Nurlock Liner Attractive aluminum blue hard anodized finish and alloy steel Swivel Black oxide Liners and Clamps

Adjust height and width by leveling screw pads in four locationsAdjust 1-7/8" to3-3/8"Clamp and adjust vertically and horizontallySwivelsExpand Baseupto three inchesDrillReamCountersinkCounterbore.

UCC-268002-198 Series

13-1/2" Long closed Adjusts to 16-1/2" Long x 6" Wide x 1-7/8" High

Will hold, align and lock in A21000 - A22000 - A23000 - A24000 - A25000 Nurlock Collars and Shank Series with I.D. ranges from 3/32" to 1-1/2". See page T14. Fixtures are manufactured to close tolerances with clear identification on each drill bar. Available in Aluminum or Steel. *UNITED* Kits are available with fixtures and swivels for each size Nurlock Collar and Adapter Tip. Kits with all sizes of slipfit sleeves to align all Nurlock Shank O.D. sizes to Nurlock Liners can also be provided. Call or Fax *UNITED* for further details.

Nurlock Liners in Retrofit Kits

Helical Nurlock Liners in Retrofit-Mod-Repair & A.O.G. Custom Kits

Tool Kit Drill Stand MIT Spar Fitting



Rib-I Case UCC-128042-2 is 22" L x 18" W x 6-1/2" H

This handsome Navy Blue Rib-I Stacker Case contains Lasting Latch and Heavy Duty Hardware, including self-retracting rubber grip handles and quarter-turn pressurized latch clamps.

With quantity order and reasonable lead time, *UNITED* will provide your company logo molded in the case.

A large detailed metal contents tag is mounted inside the lid listing each tool with Part No. and location. Inside hard foam is light blue hard foam for ease of part location.

Kit Contents

 UDBA-22615 15/32 thru 37/64 Nurlock Adapter Tips
UDBA-22608 15/32 thru 3-3/64 Nurlock Adapter Tips
UDB-HNLP-1 Single Ear Helical Nurlock Liners
UCC-796B-15/32 and 7/32 Custom Threaded Shanks
UCC-7110-1/2, 17/32, 9/16 & 37/64 Custom Piloted Oil Hole Threaded Shank Reamers

UTK-128042-1A-403 KIT

Modification, Retrofit Repair and A.O.G. Kits are manufactured with speed and alacrity for our preferred customer requirements. This Kit was designed by Senior Tool Engineer Lenny Ledoux, Boeing Everette, and manufactured for their 757 customer rework.

Coolant Oil Hole Threaded Shank Reamers





ADAPTABILITY KITS

Positive Feed Air Tools, Nosepieces, Adapters, Chucks and Accessories are kitted separately for use with those tools.

CUSTOM COMBINATION KITS

UNITED can supply you with a custom combination kit with tools for your particular needs.

A UNITED Engineer, experienced in Retrofit -Modification - Repair and A.O.G. Kit Design, is available to assist in selecting the correct tools, design layout, application data and case.

We will provide your requirements at reasonable cost and will guide you in any special kit conditions you require. Call or Fax us for further details. "Just in time!" Call UNITED — You'll be glad you did!